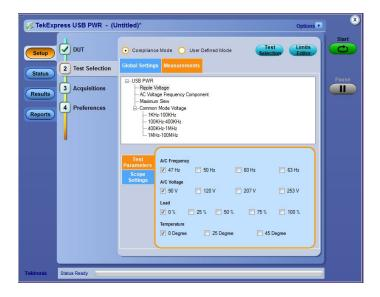
## **USB Power Compliance Solution**

## **USBPWR** Automated Datasheet



## Features and Benefits

#### **Compliance Testing**

- Compliance testing to the USB2.0 Battery Charger Specification V1.1 and IEC 62684
- Complete set of real-time measurements using an oscilloscope, builds confidence in design under test

#### **Automated Testing**

- Saves significant amount of test time compared to manual methods of performing the same tests, and increases manufacturing throughput
- Reduces operator errors, and improve yields
- Avoids the need to be an expert in compliance test procedures
- Provides repeatability of test results

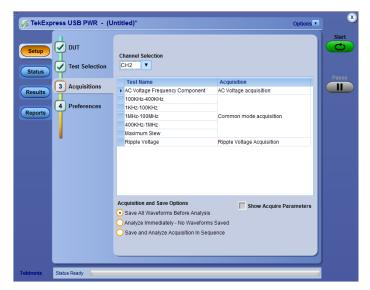
#### Reports

 A single printable test report of all tests simplifies sharing and archiving of test results

## **Applications**

- Compliance testing of USB battery chargers with permanent cable
- Compliance testing of USB battery chargers with detachable cable
- External power supply (EPS) design and Compliance testing to IEC62684 specification
- System integration and validation of data enabled mobile telephones that use USB 2.0 interface for battery charging
- Manufacturing test
- The Tektronix MSO/DPO5000, DPO7000C, and DPO/DSA/MSO70000C series oscilloscopes enabled with option USBPWR provide automated setup for design validation and compliance testing of USB battery chargers and external power supplies. The Tektronix USBPWR solution serves the needs of engineers designing USB based battery chargers and external power supplies, as well as those validating the electrical compliance of the devices to the new IEC62684 Specification and USB 2.0 Battery Charger specification v1.1.





USBPWR solution automatically configures the oscilloscope settings, and acquires signals with predefined compliance parameters

# Automated Testing – Save Time and Resources

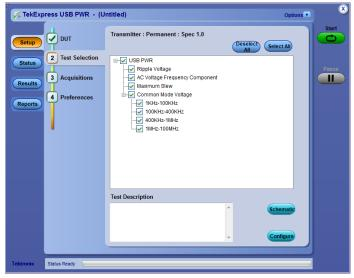
There is no longer a need to be an expert on IEC62684 testing procedures. Remembering the exact steps to take each measurement is time consuming and often requires going back to the IEC62684 specification and the USB battery charging specification. USBPWR Automated Solution takes the guesswork out of conducting compliance testing.

For compliance testing, it is difficult to remember the test procedures or to set up the correct parameters, such as applying the correct record length and sampling rates. USBPWR Automation Solution provides standard specific details and predefined scope settings for each measurement, so the user does not need to be an expert. USBPWR Automated Solution minimizes the setup initialization problems, reduces the complexity of executing USBPWR tests and enables you to test designs faster.

### 100% Test Coverage

USBPWR automates the complete set of measurements to be performed using a real-time oscilloscope for devices with permanent cable as well as designs with detachable cable. Measurements include:

- Ripple Voltage for the combination of the following settings:
  - AC frequency: 47 Hz, 50 Hz, 60 Hz, and 63 Hz
  - AC voltage: 90 V, 120 V, 207 V, and 253 V
  - Load: 0%, 25%, 50%, 75%, and 100% of the rated output current
  - Temperature: 0 °C, 25 °C, and 45 °C
- AC Voltage Frequency Component
- Maximum Slew
- Common Mode Voltage at the following frequency bands:
  - 100 kHz-400 kHz
  - 1 kHz-100 kHz
  - 1 MHz-100 MHz
  - 400 kHz-1 MHz



USBPWR solution provides 100% test coverage of compliance tests using an oscilloscope

#### Results

USBPWR Results section helps design engineers look at the test results quickly and clearly for pass or fail summary. It provides visual representation of pass/fail status and test execution status in color codes.



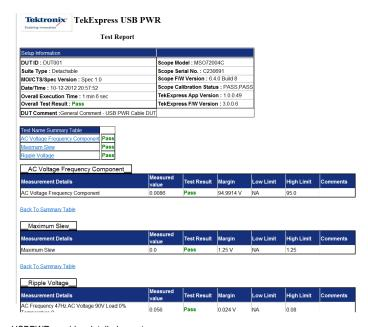
USBPWR provides quick summary of test results

## **Detailed Reports**

The USBPWR automation generates thorough .MHT/.XLS/HTML reports that capture the details of each test including Limits, Measured Value, Pass/Fail Results, Margin, common mode voltage plots, frequency component plot, etc. It also captures test execution time, and hyper-links to saved test waveforms for each test. Report generation also provides features such as report appending, auto incrementing report naming, inserting user comments, etc. Reports appending feature enables adding results from different test conditions and test scenarios, and create a single-printable-report for sharing the results.



USBPWR report contents are configurable for additional details



USBPWR provides detailed reports

#### **Characteristics**

#### **Characteristic Description**

Specifications	IEC62684 Interoperability specifications of common external power supply (EPS) for use with data-enabled mobile telephones USB-IF USB 2.0 Battery Charging Spec V1.1 (USB BC 1.1)				
Tests Coverage	Ripple Voltage for combination of following settings: AC frequency: 47 Hz, 50 Hz, 60 Hz and 63 Hz AC voltage: 90 V, 120 V, 207 V and 253 V Load: 0%, 25%, 50%, 75% and 100% of the rated output current Temperature: 0 °C, 25 °C and 45 °C AC Voltage Frequency Component Maximum Slew Common Mode Voltage at following frequency bands: 100 KHz - 400 KHz 1 KHz - 100 KHz 1 MHz - 100 MHz 400 KHz - 1 MHz				
Report Generation	.xls, .mht, and HTML				

## **Ordering Information**

#### **Option USBPWR**

Format

USB Power Adapter/ EPS Compliance Automated Test Solution

Model	New Instrument Orders	Product Upgrades	Floating Licenses
MSO/DPO5000/GSA Series (350 MHz and above)	Opt. USBPWR	DPO-UP Opt.USBPWR	DPOFL-USBPWR
DPO7000C/GSA Series	Opt. USBPWR	DPO-UP Opt.USBPWR	DPOFL-USBPWR
**DPO/DSA/MSO70000C/GSA Series	Opt. USBPWR	DPO-UP Opt.USBPWR	DPOFL-USBPWR

 $<sup>^{\</sup>star\star}$  D-Series oscilloscopes are not supported for Option USBPWR

#### **Recommended Accessories**

One set of TPP0500, TPP1000, P6139B, or P5100A probes with standard accessories is recommended. Additionally, one set of TCA-BNC converter and TCA-1MEG TekConnect 1  $M\Omega$  Adapter is recommended when using a P6139B or P5100A probe with a DPO/DSA/MSO70000C/GSA series oscilloscope. Please refer to www.tek.com/probes for further information on the recommended models of probes and any necessary probe adapters.

#### **Additional Information**

Tektronix offers a range of solutions for power analysis and compliance testing. To see comprehensive listing, and download the latest resources, visit www.tek.com/power. USBPWR solution updates and up-to-date instrument software upgrades are available at www.tek.com/downloads







Tektronix is registered to ISO 9001 and ISO 14001 by SRI Quality System Registrar.



Product(s) complies with IEEE Standard 488.1-1987, RS-232-C, and with Tektronix Standard Codes and Formats.

**Datasheet** Contact Tektronix:

ASEAN / Australasia (65) 6356 3900

Austria 00800 2255 4835\*

Balkans, Israel, South Africa and other ISE Countries +41 52 675 3777

Belgium 00800 2255 4835\*

Brazil +55 (11) 3759 7627 Canada 1 800 833 9200

Central East Europe and the Baltics +41 52 675 3777

Central Europe & Greece +41 52 675 3777

Denmark +45 80 88 1401

Finland +41 52 675 3777

France 00800 2255 4835\*

Germany 00800 2255 4835\*

Hong Kong 400 820 5835

India 000 800 650 1835

Italy 00800 2255 4835\*

Japan 81 (3) 6714 3010

Luxembourg +41 52 675 3777

Mexico, Central/South America & Caribbean 52 (55) 56 04 50 90

Middle East, Asia, and North Africa +41 52 675 3777

The Netherlands 00800 2255 4835\*

Norway 800 16098

People's Republic of China 400 820 5835

Poland +41 52 675 3777

Portugal 80 08 12370

Republic of Korea 001 800 8255 2835

Russia & CIS +7 (495) 7484900

South Africa +41 52 675 3777

Spain 00800 2255 4835\*

Sweden 00800 2255 4835\*

Switzerland 00800 2255 4835\*

Taiwan 886 (2) 2722 9622

United Kingdom & Ireland 00800 2255 4835\*

USA 1 800 833 9200

\* European toll-free number. If not accessible, call: +41 52 675 3777

Updated 10 February 2011

For Further Information. Tektronix maintains a comprehensive, constantly expanding collection of application notes, technical briefs and other resources to help engineers working on the cutting edge of technology. Please visit www.tektronix.com



Copyright © Tektronix, Inc. All rights reserved. Tektronix products are covered by U.S. and foreign patents, issued and pending. Information in this publication supersedes that in all previously published material. Specification and price change privileges reserved. TEKTRONIX and TEK are registered trademarks of Tektronix, Inc. All other trade names referenced are the service marks, trademarks, or registered trademarks of their respective companies.

61W-28754-0 28 Jan 2013

www.tektronix.com

